
InferPy Documentation

Release 1.0

Rafael Cabañas

Oct 02, 2018

1	Getting Started:	3
2	Guiding Principles	7
3	Requirements	9
4	Guide to Building Probabilistic Models	11
5	Guide to Approximate Inference	21
6	Guide to Model Validation	25
7	Guide to Data Handling	27
8	Probabilistic Model Zoo	29
9	Inferpy vs Edward	37
10	inferpy package	41
11	Contact and Support	61
	Python Module Index	63



InferPy is a high-level API for probabilistic modeling written in Python and capable of running on top of Tensorflow. InferPy's API is strongly inspired by Keras and it has a focus on enabling flexible data processing, easy-to-code probabilistic modeling, scalable inference and robust model validation.

Use InferPy if you need a probabilistic programming language that:

- Allows easy and fast prototyping of hierarchical probabilistic models with a simple and user friendly API inspired by Keras.
- Automatically creates computational efficient batched models without the need to deal with complex tensor operations.
- Run seamlessly on CPU and GPU by relying on Tensorflow, without having to learn how to use Tensorflow.

1.1 Installation

Install InferPy from PyPI:

```
$ pip install inferpy
```

1.2 30 seconds to InferPy

The core data structures of InferPy is a **probabilistic model**, defined as a set of **random variables** with a conditional dependency structure. A **random variable** is an object parameterized by a set of Numpy's arrays.

Let's look at a simple (Bayesian) **probabilistic component analysis** model. Graphically the model can be defined as follows,

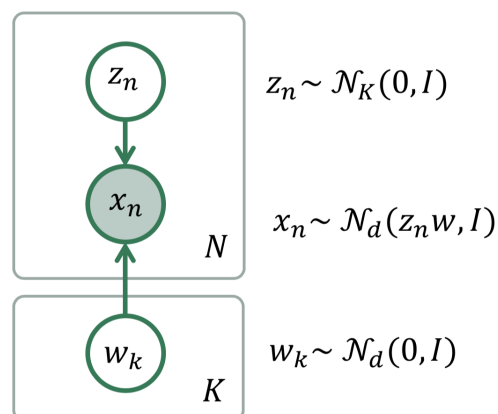


Fig. 1: Bayesian PCA

We start defining the **prior** of the global parameters,

```
import inferpy as inf
from inferpy.models import Normal

# K defines the number of components.
K=10

# d defines the number of dimensions
d=20

#Prior for the principal components
with inf.replicate(size = K):
    w = Normal(loc = 0, scale = 1, dim = d) # x.shape = [K,d]
```

InferPy supports the definition of **plateau notation** by using the construct with `inf.replicate(size = K)`, which replicates K times the random variables enclosed within this anotator. Every replicated variable is assumed to be **independent**.

This with `inf.replicate(size = N)` construct is also useful when defining the model for the data:

```
# Number of observations
N = 1000

# define the generative model
with inf.replicate(size=N):
    z = Normal(0, 1, dim=K) # z.shape = [N,K]
    x = Normal(inf.matmul(z,w), 1.0, observed=True, dim=d) # x.shape = [N,d]
```

As commented above, the variables are surrounded by a `with` statement to indicate that the defined random variables will be repeatedly used in each data sample. In this case, every replicated variable is conditionally independent given the variable `w` defined above.

Once the random variables of the model are defined, the probabilistic model itself can be created and compiled. The probabilistic model defines a joint probability distribuition over all these random variables.

```
from inferpy import ProbModel

# Define the model
pca = ProbModel(varlist = [w,z,x])

# Compile the model
pca.compile(infMethod = 'KLqp')
```

During the model compilation we specify different inference methods that will be used to learn the model.

```
from inferpy import ProbModel

# Define the model
pca = ProbModel(varlist = [w,z,x])

# Compile the model
pca.compile(infMethod = 'Variational')
```

The inference method can be further configure. But, as in Keras, a core principle is to try make things reasonably simple, while allowing the user the full control if needed.

Every random variable object is equipped with methods such as `log_prob()` and `sample()`. Similarly, a probabilistic model is also equipped with the same methods. Then, we can sample data from the model and compute the log-likelihood of a data set:

```
# Sample data from the model
data = pca.sample(size = 100)

# Compute the log-likelihood of a data set
log_like = pca.log_prob(data)
```

Of course, you can fit your model with a given data set:

```
# compile and fit the model with training data
pca.compile()
pca.fit(data)

# extract the hidden representation from a set of observations
hidden_encoding = pca.posterior(z)
```


2.1 Features

The main features of InferPy are listed below.

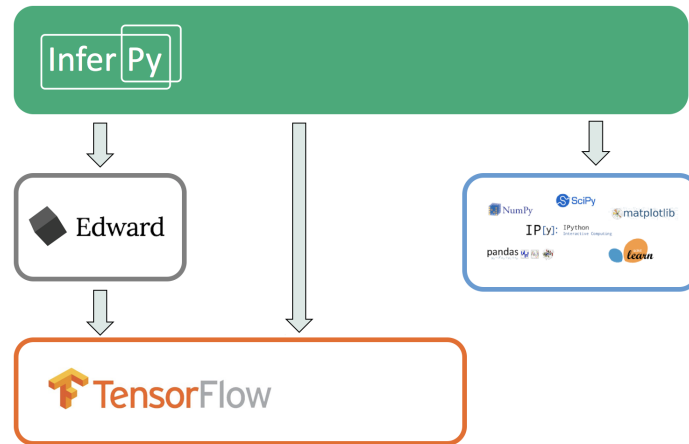
- The models that can be defined in Inferpy are those that can be defined using Edward, whose probability distributions are mainly inherited from TensorFlow Distributions package.
- Edward's drawback is that for the model definition, the user has to manage complex multidimensional arrays called tensors. By contrast, in InferPy all the parameters in a model can be defined using the standard Python types (compatibility with Numpy is available as well).
- InferPy directly relies on top of Edward's inference engine and includes all the inference algorithms included in this package. As Edward's inference engine relies on TensorFlow computing engine, InferPy also relies on it too.
- InferPy seamlessly process data contained in a numpy array, Tensorflow's tensor, Tensorflow's Dataset (tf.Data API), Pandas' DataFrame or Apache Spark's DataFrame.
- InferPy also includes novel distributed statistical inference algorithms by combining Tensorflow computing engines.

2.2 Architecture

Given the previous considerations, we might summarize the InferPy architecture as follows.

Note that InferPy can be seen as an upper layer for working with probabilistic distributions defined over tensors. Most of the interaction is done with Edward: the definitions of the distributions, the inference. However, InferPy also interacts directly with Tensorflow in some operations that are hidden to the user, e.g. the manipulation of the tensors representing the parameters of the distributions.

An additional advantage of using Edward and Tensorflow as inference engine, is that all the paralelisation details are hidden to the user. Moreover, the same code will run either in CPUs or GPUs.



For some less important task, InferPy might also interact with other third-party software. For example, reading data is done with Pandas or the visualization tasks are leveraged to MatPlotLib.

Requirements

3.1 Python

Currently, InferPy requires Python 2.7 or 3.x. For checking your default Python version, type:

```
$ python --version
```

Travis tests are performed on versions 2.7, 3.5 and 3.6. Go to <https://www.python.org/> for specific instructions for installing the Python interpreter in your system.

3.2 Edward

InferPy requires exactly the version 1.3.5 of [Edward](#). You may check the installed package version as follows.

```
$ pip freeze | grep edward
```

3.3 Tensorflow

[Tensorflow](#): from version 1.5 up to 1.7 (both included). To check the installed tensorflow version, type:

```
$ pip freeze | grep tensorflow
```

3.4 Numpy

[Numpy](#) 1.14 or higher is required. To check the version of this package, type:

```
$ pip freeze | grep numpy
```

3.5 Pandas

Pandas 0.15.0 or higher is required. The installed version of this package can be checked as follows:

```
$ pip freeze | grep pandas
```

4.1 Getting Started with Probabilistic Models

InferPy focuses on *hierarchical probabilistic models* structured in two different layers:

- A **prior model** defining a joint distribution $p(\mathbf{w})$ over the global parameters of the model. \mathbf{w} can be a single random variable or a bunch of random variables with any given dependency structure.
- A **data or observation model** defining a joint conditional distribution $p(\mathbf{x}, \mathbf{z}|\mathbf{w})$ over the observed quantities \mathbf{x} and the local hidden variables \mathbf{z} governing the observation \mathbf{x} . This data model is specified in a single-sample basis. There are many models of interest without local hidden variables, in that case, we simply specify the conditional $p(\mathbf{x}|\mathbf{w})$. Similarly, either \mathbf{x} or \mathbf{z} can be a single random variable or a bunch of random variables with any given dependency structure.

For example, a Bayesian PCA model has the following graphical structure,

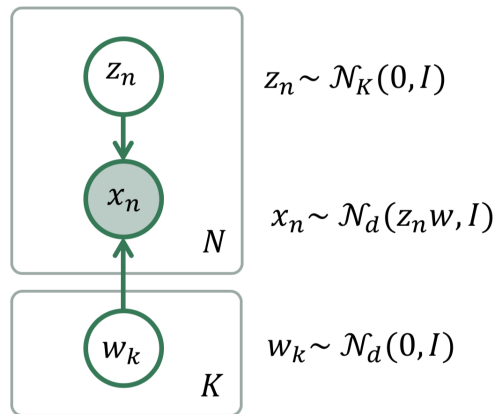


Fig. 1: Bayesian PCA

The **prior model** are the variables w_k . The **data model** is the part of the model surrounded by the box indexed by N .

And this is how this Bayesian PCA model is denfined in InferPy:

```
import edward as ed
import inferpy as inf
from inferpy.models import Normal

K, d, N = 5, 10, 200

# model definition
with inf.ProbModel() as m:
    #define the weights
    with inf.replicate(size=K):
        w = Normal(0, 1, dim=d)

    # define the generative model
    with inf.replicate(size=N):
        z = Normal(0, 1, dim=K)
        x = Normal(inf.matmul(z,w), 1.0, observed=True, dim=d)

m.compile()
```

The `with inf.replicate(size = N)` sintaxis is used to replicate the random variables contained within this construct. It follows from the so-called *plateau notation* to define the data generation part of a probabilistic model. Every replicated variable is **conditionally independent** given the previous random variables (if any) defined outside the **with** statement.

4.2 Random Variables

Following Edward’s approach, a random variable x is an object parametrized by a tensor θ (i.e. a TensorFlow’s tensor or numpy’s ndarray). The number of random variables in one object is determined by the dimensions of its parameters (like in Edward) or by the ‘dim’ argument (inspired by PyMC3 and Keras):

```
import inferpy as inf
import tensorflow as tf
import numpy as np

# different ways of declaring 1 batch of 5 Normal distributions

x = inf.models.Normal(loc = 0, scale=1, dim=5)           # x.shape = [5]
x = inf.models.Normal(loc = [0, 0, 0, 0, 0], scale=1)   # x.shape = [5]
x = inf.models.Normal(loc = np.zeros(5), scale=1)       # x.shape = [5]
x = inf.models.Normal(loc = 0, scale=tf.ones(5))        # x.shape = [5]
```

The `with inf.replicate(size = N)` sintaxis can also be used to define multi-dimensional objects:

```
with inf.replicate(size=10):
    x = inf.models.Normal(loc=0, scale=1, dim=5)         # x.shape = [10,5]
```

Following Edward’s approach, the multivariate dimension is the innermost (right-most) dimension of the parameters. Note that indexing is supported:


```

y = x[7,4]                                # y.shape = [1]
y2 = x[7]                                 # y2.shape = [5]
y3 = x[7,: ]                             # y2.shape = [5]
y4 = x[:,4]                              # y4.shape = [10]

```

Moreover, we may use indexation for defining new variables whose indexes may be other (discrete) variables:

```

z = inf.models.Categorical(logits = np.zeros(5))
yz = inf.models.Normal(loc=x[0,z], scale=1)    # yz.shape = [1]

```

Any random variable in InferPy contain the following (optional) input parameters in the constructor:

- `validate_args`: Python boolean indicating that possibly expensive checks with the input parameters are enabled. By default, it is set to `False`.
- `allow_nan_stats`: When `True`, the value “NaN” is used to indicate the result is undefined. Otherwise an exception is raised. Its default value is `True`.
- `name`: Python string with the name of the underlying Tensor object.
- `observed`: Python boolean which is used to indicate whether a variable is observable or not . The default value is `False`
- `dim`: dimension of the variable. The default value is `None`

Inferpy supports a wide range of probability distributions. Details of the specific arguments for each supported distributions are specified in the following sections. ‘

4.3 Probabilistic Models

A **probabilistic model** defines a joint distribution over observable and non-observable variables, $p(\mathbf{w}, \mathbf{z}, \mathbf{x})$ for the running example. The variables in the model are the ones defined using the `with inf.ProbModel()` as `pca`: construct. Alternatively, we can also use a builder,

```

m = inf.ProbModel(varlist=[w, z, x])
m.compile()

```

The model must be **compiled** before it can be used.

Like any random variable object, a probabilistic model is equipped with methods such as `sample()`, `log_prob()` and `sum_log_prob()`. Then, we can sample data from the model and compute the log-likelihood of a data set:

```

data = m.sample(1000)
log_like = m.log_prob(data)
sum_log_like = m.sum_log_prob(data)

```

Random variables can be involved in expressive deterministic operations. Dependencies between variables are modelled by setting a given variable as a parameter of another variable. For example:

```

with inf.ProbModel() as m:
    theta = inf.models.Beta(0.5,0.5)
    z = inf.models.Categorical(probs=[theta, 1-theta], name="z")

```

(continues on next page)

(continued from previous page)

```
m.sample()
```

Moreover, we might consider using the function `inferpy.case` as the parameter of other random variables:

```
# Categorical variable depending on another categorical variable

with inf.ProbModel() as m2:
    y = inf.models.Categorical(probs=[0.4,0.6], name="y")
    x = inf.models.Categorical(probs=inf.case({y.equal(0): [0.0, 1.0],
                                              y.equal(1): [1.0, 0.0] })), name="x")
m2.sample()

# Categorical variable depending on a Normal distributed variable

with inf.ProbModel() as m3:
    a = inf.models.Normal(0,1, name="a")
    b = inf.models.Categorical(probs=inf.case({a>0: [0.0, 1.0],
                                              a<=0: [1.0, 0.0]})), name="b")
m3.sample()

# Normal distributed variable depending on a Categorical variable

with inf.ProbModel() as m4:
    d = inf.models.Categorical(probs=[0.4,0.6], name="d")
    c = inf.models.Normal(loc=inf.case({d.equal(0): 0.,
                                        d.equal(1): 100.})), scale=1., name="c")
m4.sample()
```

Note that we might use the `case` function inside the `replicate` construct. The result will be a multi-batch random variable having the same distribution for each batch. When obtaining a sample from the model, each sample of a given batch in `x` is independent of the rest.

```
with inf.ProbModel() as m:
    y = inf.models.Categorical(probs=[0.4,0.6], name="y")
    with inf.replicate(size=10):
        x = inf.models.Categorical(probs=inf.case({y.equal(0): [0.5, 0.5],
                                                  y.equal(1): [1.0, 0.0] })), name="x"
    ↪")
m.sample()
```

We can also use the functions `inferpy.case_states` or `inferpy.gather` for defining the same model.

```
with inf.ProbModel() as m:
    y = inf.models.Categorical(probs=[0.4,0.6], name="y")
    x = inf.models.Categorical(probs=inf.case_states(y, {0: [0.0, 1.0],
                                                         1: [1.0, 0.0] })), name="x")
m.sample()

with inf.ProbModel() as m:
    y = inf.models.Categorical(probs=[0.4,0.6], name="y")
    with inf.replicate(size=10):
        x = inf.models.Categorical(probs=inf.gather([[0.5, 0.5], [1.0, 0.0]], y), ↪
    ↪name="x")
```

(continues on next page)

(continued from previous page)

```
m.sample()
```

We can use the function `inferpy.case_states` with a list of variables (or multidimensional variables):

```
y = inf.models.Categorical(probs=[0.5,0.5], name="y", dim=2)
p = inf.case_states(y, {(0,0): [1.0, 0.0, 0.0, 0.0], (0,1): [0.0, 1.0, 0.0, 0.0],
                          (1, 0): [0.0, 0.0, 1.0, 0.0], (1,1): [0.0, 0.0, 0.0, 1.0]})

with inf.replicate(size=10):
    x = inf.models.Categorical(probs=p, name="x")

####

y = inf.models.Categorical(probs=[0.5,0.5], name="y", dim=1)
z = inf.models.Categorical(probs=[0.5,0.5], name="z", dim=1)

p = inf.case_states((y,z), {(0,0): [1.0, 0.0, 0.0, 0.0], (0,1): [0.0, 1.0, 0.0, 0.0],
                              (1, 0): [0.0, 0.0, 1.0, 0.0], (1,1): [0.0, 0.0, 0.0, 1.0]})
↪ )

with inf.replicate(size=10):
    x = inf.models.Categorical(probs=p, name="x")

####

p = inf.case_states([y,z], {(0,0): [1.0, 0.0, 0.0, 0.0], (0,1): [0.0, 1.0, 0.0, 0.0],
                              (1, 0): [0.0, 0.0, 1.0, 0.0], (1,1): [0.0, 0.0, 0.0, 1.0]})
↪ )

with inf.replicate(size=10):
    x = inf.models.Categorical(probs=p, name="x")
```

4.4 Supported Probability Distributions

Supported probability distributions are located in the package `inferpy.models`. All of them have `inferpy.models.RandomVariable` as superclass. A list with all the supported distributions can be obtained as follows.

```
>>> inf.models.ALLOWED_VARS
['Bernoulli', 'Beta', 'Categorical', 'Deterministic', 'Dirichlet', 'Exponential',
↪ 'Gamma', 'InverseGamma', 'Laplace', 'Multinomial', 'Normal', 'Poisson', 'Uniform']
```

4.4.1 Bernoulli

Binary distribution which takes the value 1 with probability p and the value with $1 - p$. Its probability mass function is

$$p(x;p) = \begin{cases} p & \text{if } x = 1 \\ 1 - p & \text{if } x = 0 \end{cases}$$

An example of definition in InferPy of a random variable following a Bernoulli distribution is shown below. Note that the input parameter `probs` corresponds to p in the previous equation.

```
x = inf.models.Bernoulli(probs=0.5)

# or

x = inf.models.Bernoulli(logits=0)
```

This distribution can be initialized by indicating the logit function of the probability, i.e., $\text{logit}(p) = \log(\frac{p}{1-p})$.

4.4.2 Beta

Continuous distribution defined in the interval $[0, 1]$ and parametrized by two positive shape parameters, denoted α and β .

$$p(x; \alpha, \beta) = \frac{x^{\alpha-1}(1-x)^{\beta-1}}{B(\alpha, \beta)}$$

where B is the beta function

$$B(\alpha, \beta) = \int_0^1 t^{\alpha-1}(1-t)^{\beta-1} dt$$

The definition of a random variable following a Beta distribution is done as follows.

```
x = inf.models.Beta(concentration0=0.5, concentration1=0.5)

# or simply:

x = inf.models.Beta(0.5, 0.5)
```

Note that the input parameters `concentration0` and `concentration1` correspond to the shape parameters α and β respectively.

4.4.3 Categorical

Discrete probability distribution that can take k possible states or categories. The probability of each state is separately defined:

$$p(x; \mathbf{p}) = p_i$$

where $\mathbf{p} = (p_1, p_2, \dots, p_k)$ is a k -dimensional vector with the probability associated to each possible state.

The definition of a random variable following a Categorical distribution is done as follows.

```
x = inf.models.Categorical(probs=[0.5, 0.5])

# or

x = inf.models.Categorical(logits=[0, 0])
```

4.4.4 Deterministic

The deterministic distribution is a probability distribution in a space (continuous or discrete) that always takes the same value k_0 . Its probability density (or mass) function can be defined as follows.

$$p(x; k_0) = \begin{cases} 1 & \text{if } x = k_0 \\ 0 & \text{if } x \neq k_0 \end{cases}$$

The definition of a random variable following a Beta distribution is done as follows:

```
x = inf.models.Deterministic(loc=5)
```

where the input parameter `loc` corresponds to the value k_0 .

4.4.5 Dirichlet

Dirichlet distribution is a continuous multivariate probability distribution parameterized by a vector of positive reals $(\alpha_1, \alpha_2, \dots, \alpha_k)$. It is a multivariate generalization of the beta distribution. Dirichlet distributions are commonly used as prior distributions in Bayesian statistics. The Dirichlet distribution of order $k \geq 2$ has the following density function.

$$p(x_1, x_2, \dots, x_k; \alpha_1, \alpha_2, \dots, \alpha_k) = \frac{\Gamma(\sum_i \alpha_i)}{\prod_i \Gamma(\alpha_i)} \prod_{i=1}^k x_i^{\alpha_i-1}$$

The definition of a random variable following a Beta distribution is done as follows:

```
x = inf.models.Dirichlet(concentration=[5, 1])

# or simply:

x = inf.models.Dirichlet([5, 1])
```

where the input parameter `concentration` is the vector $(\alpha_1, \alpha_2, \dots, \alpha_k)$.

4.4.6 Exponential

The exponential distribution (also known as negative exponential distribution) is defined over a continuous domain and describes the time between events in a Poisson point process, i.e., a process in which events occur continuously and independently at a constant average rate. Its probability density function is

$$p(x; \lambda) = \begin{cases} \lambda e^{-\lambda x} & \text{if } x \geq 0 \\ 0 & \text{if } x < k_0 \end{cases}$$

where $\lambda > 0$ is the rate or inverse scale.

The definition of a random variable following a exponential distribution is done as follows:

```
x = inf.models.Exponential(rate=1)

# or simply

x = inf.models.Exponential(1)
```

where the input parameter `rate` corresponds to the value λ .

4.4.7 Gamma

The Gamma distribution is a continuous probability distribution parametrized by a concentration (or shape) parameter $\alpha > 0$, and an inverse scale parameter $\lambda > 0$ called rate. Its density function is defined as follows.

$$p(x; \alpha, \beta) = \frac{\beta^\alpha x^{\alpha-1} e^{-\beta x}}{\Gamma(\alpha)}$$

for $x > 0$ and where $\Gamma(\alpha)$ is the gamma function.

The definition of a random variable following a gamma distribution is done as follows:

```
x = inf.models.Gamma(concentration=3, rate=2)
```

where the input parameters `concentration` and `rate` correspond to α and β respectively.

4.4.8 Inverse-gamma

The Inverse-gamma distribution is a continuous probability distribution which is the distribution of the reciprocal of a variable distributed according to the gamma distribution. It is also parametrized by a concentration (or shape) parameter $\alpha > 0$, and an inverse scale parameter $\lambda > 0$ called rate. Its density function is defined as follows.

$$p(x; \alpha, \beta) = \frac{\beta^\alpha x^{-\alpha-1} e^{-\frac{\beta}{x}}}{\Gamma(\alpha)}$$

for $x > 0$ and where $\Gamma(\alpha)$ is the gamma function.

The definition of a random variable following a inverse-gamma distribution is done as follows:

```
x = inf.models.InverseGamma(concentration=3, rate=2)
```

where the input parameters `concentration` and `rate` correspond to α and β respectively.

4.4.9 Laplace

The Laplace distribution is a continuous probability distribution with the following density function

$$p(x; \mu, \sigma) = \frac{1}{2\sigma} \exp\left(-\frac{|x - \mu|}{\sigma}\right)$$

The definition of a random variable following a Beta distribution is done as follows:

```
x = inf.models.Laplace(loc=0, scale=1)

# or simply

x = inf.models.Laplace(0, 1)
```

where the input parameter `loc` and `scale` correspond to μ and σ respectively.

4.4.10 Multinomial

The multinomial is a discrete distribution which models the probability of counts resulting from repeating n times an experiment with k possible outcomes. Its probability mass function is defined below.

$$p(x_1, x_2, \dots, x_k; \mathbf{p}) = \frac{n!}{\prod_{i=1}^k x_i} \prod_{i=1}^k p_i^{x_i}$$

where \mathbf{p} is a k -dimensional vector defined as $\mathbf{p} = (p_1, p_2, \dots, p_k)$ with the probability associated to each possible outcome.

The definition of a random variable following a multinomial distribution is done as follows:

```
x = inf.models.Multinomial(total_count=4, probs=[0.5, 0.5])

# or

x = inf.models.Multinomial(total_count=4, logits=[0, 0])
```

4.4.11 Multivariate-Normal

A multivariate-normal (or Gaussian) defines a set of normal-distributed variables which are assumed to be independent. In other words, the covariance matrix is diagonal.

A single multivariate-normal distribution defined on \mathbb{R}^2 can be defined as follows.

```
x = inf.models.MultivariateNormalDiag(
    loc=[1., -1],
    scale_diag=[1, 2.]
)
```

4.4.12 Normal

The normal (or Gaussian) distribution is a continuous probability distribution with the following density function

$$p(x; \mu, \sigma) = \frac{1}{2\sigma} \exp\left(-\frac{|x - \mu|}{\sigma}\right)$$

where μ is the mean or expectation of the distribution, σ is the standard deviation, and σ^2 is the variance.

A normal distribution can be defined as follows.

```
x = inf.models.Normal(loc=0, scale=1)

# or

x = inf.models.Normal(0, 1)
```

where the input parameter `loc` and `scale` correspond to μ and σ respectively.

4.4.13 Poisson

The Poisson distribution is a discrete probability distribution for modeling the number of times an event occurs in an interval of time or space. Its probability mass function is

$$p(x; \lambda) = e^{-\lambda} \frac{\lambda^x}{x!}$$

where λ is the rate or number of events per interval.

A Poisson distribution can be defined as follows.

```
x = inf.models.Poisson(rate=4)

# or

x = inf.models.Poisson(4)
```

4.4.14 Uniform

The continuous uniform distribution or rectangular distribution assigns the same probability to any x in the interval $[a, b]$.

$$p(x; a, b) = \begin{cases} \frac{1}{b-a} & \text{if } x \in [a, b] \\ 0 & \text{if } x \notin [a, b] \end{cases}$$

A uniform distribution can be defined as follows.

```
x = inf.models.Uniform(low=1, high=3)

# or

inf.models.Uniform(1, 3)
```

where the input parameters `low` and `high` correspond to the lower and upper bounds of the interval $[a, b]$.

5.1 Getting Started with Approximate Inference

The API defines the set of algorithms and methods used to perform inference in a probabilistic model $p(x, z, \theta)$ (where x are the observations, z the local hidden variables, and θ the global parameters of the model). More precisely, the inference problem reduces to compute the posterior probability over the latent variables given a data sample $p(z, \theta | x_{train})$, because by looking at these posteriors we can uncover the hidden structure in the data. For the running example, the posterior over the local hidden variables $p(w_n | x_{train})$ tell us the latent vector representation of the sample x_n , while the posterior over the global variables $p(\mu | x_{train})$ tells us which is the affine transformation between the latent space and the observable space.

InferPy inherits Edward's approach and consider approximate inference solutions,

$$q(z, \theta) \approx p(z, \theta | x_{train})$$

in which the task is to approximate the posterior $p(z, \theta | x_{train})$ using a family of distributions, $q(z, \theta; \lambda)$, indexed by a parameter vector λ .

A probabilistic model in InferPy should be compiled before we can access these posteriors,

```
m.compile(infMethod="KLqp")
m.fit(x_train)
m.posterior(z)
```

The compilation process allows to choose the inference algorithm through the `infMethod` argument. In the above example we use 'KLqp'.

Following InferPy guiding principles, users can further configure the inference algorithm. First, they can define a model 'Q' for approximating the posterior distribution,

```
qw = inf.Qmodel.Normal(w)
qz = inf.Qmodel.Normal(z)

qmodel = inf.Qmodel([qw, qz])
```

(continues on next page)

(continued from previous page)

```
m.compile(infMethod="KLqp", Q=qmodel)
m.fit(x_train)
m.posterior(z)
```

In the ‘Q’ model we should include a q distribution for every non observed variable in the ‘P’ model. Otherwise, an error will be raised during model compilation.

By default, the posterior q belongs to the same distribution family than p , but in the above example we show how we can change that (e.g. we set the posterior over μ to obtain a point mass estimate instead of the Gaussian approximation used by default). We can also configure how these q ’s are initialized using any of the Keras’s initializers.

5.2 Compositional Inference

Note: not implemented yet

InferPy directly builds on top of Edward’s compositionality idea to design complex inference algorithms.

```
pca = ProbModel(vars = [mu, w_n, x_n])

q_mu = inf.inference.Q.PointMass(bind = mu, initializer='zeroes')
q_w_n = inf.inference.Q.Normal(bind = w_n, initializer='random_unifrom')

qlocal = QModel(vars = [q_w_n])
qglobal = QModel(vars = [mu])

infkl_qp = inf.inference.KLqp(Q = qlocal, optimizer = 'sgd', innerIter = 10)
infMAP = inf.inference.MAP(Q = qglobal, optimizer = 'sgd')

sgd = keras.optimizers.SGD(lr=0.01, momentum=0.9, nesterov=True)
infkl_qp = inf.inference.KLqp(Q = qmodel, optimizer = sgd, loss="ELBO")
probmodel.compile(infMethod = [infkl_qp, infMAP])

pca.fit(x_train)
posterior_mu = pca.posterior(mu)
```

With the above sintaxis, we perform a variational EM algorithm, where the E step is repeated 10 times for every MAP step.

More flexibility is also available by defining how each mini-batch is processed by the inference algorithm. The following piece of code is equivalent to the above one,

```
pca = ProbModel(vars = [mu, w_n, x_n])

q_mu = inf.inference.Q.PointMass(bind = mu, initializer='zeroes')
q_w_n = inf.inference.Q.Normal(bind = w_n, initializer='random_unifrom')

qlocal = QModel(vars = [q_w_n])
qglobal = QModel(vars = [mu])

infkl_qp = inf.inference.KLqp(Q = qlocal, optimizer = 'sgd', innerIter = 10)
infMAP = inf.inference.MAP(Q = qglobal, optimizer = 'sgd')
```

(continues on next page)

(continued from previous page)

```
emAlg = lambda (infMethod, dataBatch):  
    for _ in range(10)  
        infMethod[0].update(data = dataBatch)  
  
        infMethod[1].update(data = dataBatch)  
    return  
  
pca.compile(infMethod = [infkl_gp, infMAP], ingAlg = emAlg)  
  
pca.fit(x_train, EPOCHS = 10)  
posterior_mu = pca.posterior(mu)
```

Have a look again at Inference Zoo to explore other complex compositional options.

5.3 Supported Inference Methods

Guide to Model Validation

Note: not implemented yet

Model validation try to assess how faithfully the inferred probabilistic model represents and explain the observed data.

The main tool for model validation consists on analyzing the posterior predictive distribution,

$$p(y_{test}, x_{test} | y_{train}, x_{train}) = \int p(y_{test}, x_{test} | z, \theta) p(z, \theta | y_{train}, x_{train}) dz d\theta$$

This posterior predictive distribution can be used to measure how well the model fits an independent dataset using the test marginal log-likelihood, $\ln p(y_{test}, x_{test} | y_{train}, x_{train})$,

```
log_like = probmodel.evaluate(test_data, metrics = ['log_likelihood'])
```

In other cases, we may need to evaluate the predictive capacity of the model with respect to some target variable y ,

$$p(y_{test} | x_{test}, y_{train}, x_{train}) = \int p(y_{test} | x_{test}, z, \theta) p(z, \theta | y_{train}, x_{train}) dz d\theta$$

So the metrics can be computed with respect to this target variable by using the ‘targetvar’ argument,

```
log_like, accuracy, mse = probmodel.evaluate(test_data, targetvar = y, metrics = [
    ↪ 'log_likelihood', 'accuracy', 'mse'])
```

So, the log-likelihood metric as well as the accuracy and the mean square error metric are computed by using the predictive posterior $p(y_{test} | x_{test}, y_{train}, x_{train})$.

Custom evaluation metrics can also be defined,

```
def mean_absolute_error(posterior, observations, weights=None):
    predictions = tf.map_fn(lambda x : x.getMean(), posterior)
    return tf.metrics.mean_absolute_error(observations, predictions, weights)

mse, mae = probmodel.evaluate(test_data, targetvar = y, metrics = ['mse', mean_
    ↪ absolute_error])
```

Guide to Data Handling

InferPy leverages existing [Pandas](#) functionality for reading data. As a consequence, InferPy can learn from datasets in any file format handled by Pandas. This is possible because the method `inferpy.ProbModel.fit(data)` accepts as input argument a Pandas DataFrame.

In the following code fragment, an example of learning a model from a CVS file is shown:

```
import inferpy as inf
import pandas as pd

data = pd.read_csv("inferpy/datasets/test.csv")
N = len(data)

with inf.ProbModel() as m:

    thetaX = inf.models.Normal(loc=0., scale=1.)
    thetaY = inf.models.Normal(loc=0., scale=1.)

    with inf.replicate(size=N):
        x = inf.models.Normal(loc=thetaX, scale=1., observed=True, name="x")
        y = inf.models.Normal(loc=thetaY, scale=1., observed=True, name="y")

m.compile()
m.fit(data)

m.posterior([thetaX, thetaY])
```


In this section, we present the code for implementing some models in Inferpy. The corresponding code in Edward can be found in the [Inferpy vs Edward](#) section.

8.1 Bayesian Linear Regression

Graphically, a (Bayesian) linear regression can be defined as follows,

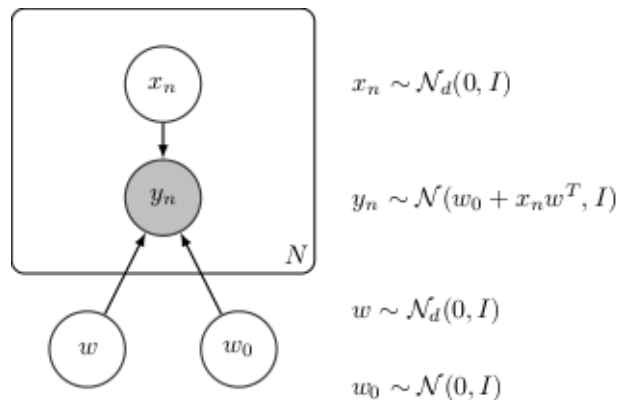


Fig. 1: Bayesian Linear Regression

The InferPy code for this model is shown below,

```
import edward as ed
import inferpy as inf
from inferpy.models import Normal
import numpy as np
```

```
d, N = 5, 20000
```

(continues on next page)

(continued from previous page)

```

# model definition
with inf.ProbModel() as m:

    #define the weights
    w0 = Normal(0,1)
    w = Normal(0, 1, dim=d)

    # define the generative model
    with inf.replicate(size=N):
        x = Normal(0, 1, observed=True, dim=d)
        y = Normal(w0 + inf.dot(x,w), 1.0, observed=True)

# toy data generation
x_train = inf.models.Normal(loc=10, scale=5, dim=d).sample(N)
y_train = np.matmul(x_train, np.array([10,10,0.1,0.5,2]).reshape((d,1))) \
    + inf.models.Normal(loc=0, scale=5, dim=1).sample(N)

data = {x.name: x_train, y.name: y_train}

# compile and fit the model with training data
m.compile()
m.fit(data)

print(m.posterior([w, w0]))

```

8.2 Bayesian Logistic Regression

Graphically, a (Bayesian) logistic regression can be defined as follows,

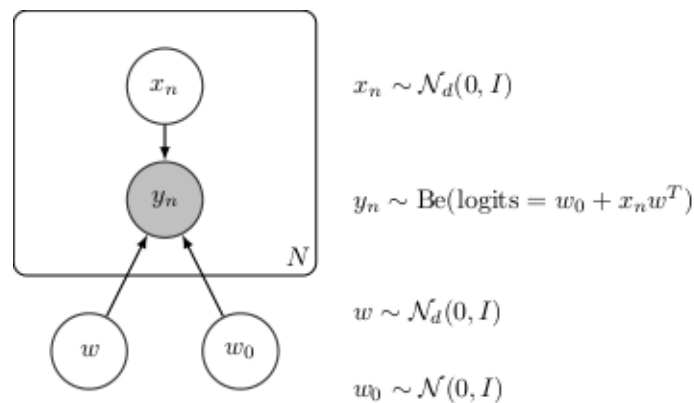


Fig. 2: Bayesian Linear Regression

The InferPy code for this model is shown below,

```

import edward as ed
import inferpy as inf
from inferpy.models import Normal, Bernoulli, Categorical

d, N = 10, 500

# model definition
with inf.ProbModel() as m:

    #define the weights
    w0 = Normal(0,1)
    w = Normal(0, 1, dim=d)

    # define the generative model
    with inf.replicate(size=N):
        x = Normal(0, 1, observed=True, dim=d)
        y = Bernoulli(logits=w0+inf.dot(x, w), observed=True)

# toy data generation
x_train = Normal(loc=0, scale=1, dim=d).sample(N)
y_train = Bernoulli(probs=0.4).sample(N)
data = {x.name: x_train, y.name: y_train}

# compile and fit the model with training data
m.compile()
m.fit(data)

print(m.posterior([w, w0]))

```

8.3 Bayesian Multinomial Logistic Regression

Graphically, a (Bayesian) multinomial logistic regression can be defined as follows,

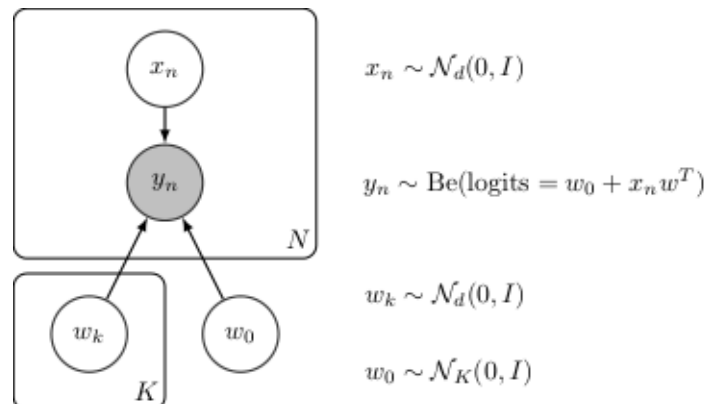


Fig. 3: Bayesian Linear Regression

The InferPy code for this model is shown below,

```
import edward as ed
import inferpy as inf
from inferpy.models import Normal, Bernoulli, Categorical
import numpy as np

d, N = 10, 500

#number of classes
K = 3

# model definition
with inf.ProbModel() as m:

    #define the weights
    w0 = Normal(0,1, dim=K)

    with inf.replicate(size=K):
        w = Normal(0, 1, dim=d)

    # define the generative model
    with inf.replicate(size=N):
        x = Normal(0, 1, observed=True, dim=d)
        y = Bernoulli(logits = w0 + inf.matmul(x, w, transpose_b=True), observed=True)

# toy data generation
x_train = Normal(loc=0, scale=1, dim=d).sample(N)
y_train = Bernoulli(probs=np.random.rand(K)).sample(N)
data = {x.name: x_train, y.name: y_train}

# compile and fit the model with training data
m.compile()
m.fit(data)

print(m.posterior([w, w0]))
```

8.4 Mixture of Gaussians

Graphically, a Mixture of Gaussians can be defined as follows,

The InferPy code for this model is shown below,

```
import edward as ed
import inferpy as inf
import numpy as np
import tensorflow as tf
```

(continues on next page)

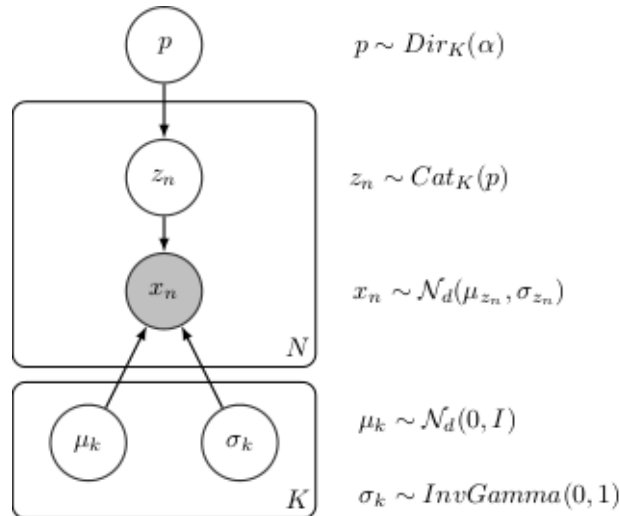


Fig. 4: Bayesian Linear Regression

(continued from previous page)

```

K, d, N, T = 3, 4, 1000, 5000

# toy data generation
x_train = np.vstack([inf.models.Normal(loc=0, scale=1, dim=d).sample(300),
                    inf.models.Normal(loc=10, scale=1, dim=d).sample(700)])

##### Inferpy #####

# model definition
with inf.ProbModel() as m:

    # prior distributions
    with inf.replicate(size=K):
        mu = inf.models.Normal(loc=0, scale=1, dim=d)
        sigma = inf.models.InverseGamma(concentration=1, rate=1, dim=d,)
    p = inf.models.Dirichlet(np.ones(K)/K)

    # define the generative model
    with inf.replicate(size=N):
        z = inf.models.Categorical(probs = p)
        x = inf.models.Normal(mu[z], sigma[z], observed=True, dim=d)

# compile and fit the model with training data
data = {x: x_train}
m.compile(infMethod="MCMC")
m.fit(data)

# print the posterior
print(m.posterior(mu))

```

8.5 Linear Factor Model (PCA)

A linear factor model allows to perform principal component analysis (PCA). Graphically, it can be defined as follows,

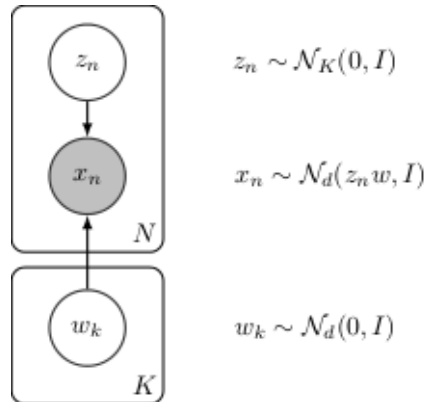


Fig. 5: Linear Factor Model (PCA)

The InferPy code for this model is shown below,

```
import edward as ed
import inferpy as inf

K, d, N = 5, 10, 200

# model definition
with inf.ProbModel() as m:
    #define the weights
    with inf.replicate(size=K):
        w = inf.models.Normal(0, 1, dim=d)

    # define the generative model
    with inf.replicate(size=N):
        z = inf.models.Normal(0, 1, dim=K)
        x = inf.models.Normal(inf.matmul(z,w),
                               1.0, observed=True, dim=d)

# toy data generation
x_train = inf.models.Normal(loc=0, scale=1., dim=d).sample(N)
data = {x.name: x_train}

# compile and fit the model with training data
m.compile()
m.fit(data)

#extract the hidden representation from a set of observations
hidden_encoding = m.posterior(z)
```

8.6 PCA with ARD Prior (PCA)

Similarly to the previous model, the PCA with ARD Prior can be graphically defined as follows,

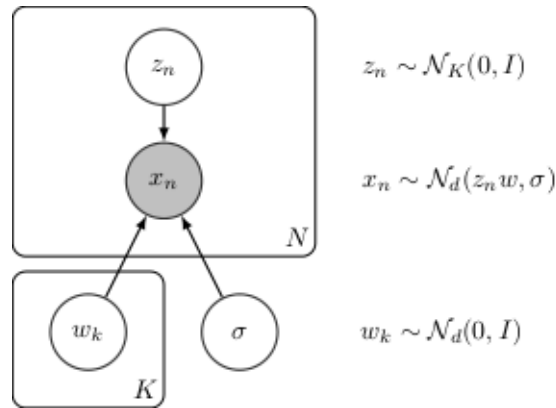


Fig. 6: PCA with ARD Prior

Its code in InferPy is shown below,

```
import edward as ed
import inferpy as inf
from inferpy.models import Normal, InverseGamma

K, d, N = 5, 10, 200

# model definition
with inf.ProbModel() as m:
    #define the weights
    with inf.replicate(size=K):
        w = Normal(0, 1, dim=d)

    sigma = InverseGamma(1.0, 1.0)

    # define the generative model
    with inf.replicate(size=N):
        z = Normal(0, 1, dim=K)
        x = Normal(inf.matmul(z, w),
                    sigma, observed=True, dim=d)

# toy data generation
x_train = Normal(loc=0, scale=1., dim=d).sample(N)
data = {x.name: x_train}

# compile and fit the model with training data
m.compile()
m.fit(data)

#extract the hidden representation from a set of observations
hidden_encoding = m.posterior(z)
```


This section shows the equivalent Edward code for those models in [Probabilistic Model Zoo](#) section.

9.1 Bayesian Linear Regression

```
# model definition
with inf.ProbModel() as model:

    # define the weights
    w0 = inf.models.Normal(0,1)
    w = inf.models.Normal(0, 1, dim=d)

    # define the generative model
    with inf.replicate(size=N):
        x = inf.models.Normal(0, 1, observed=True, dim=d)
        y = inf.models.Normal(w0 + inf.dot(x,w), 1.0, observed=True)

# compile and fit the model with training data
model.compile()
data = {x: x_train, y: y_train}
model.fit(data)

# print the posterior distributions
```

9.2 Gaussian Mixture

```
# define the generative model
with inf.replicate(size=N):
```

(continues on next page)

(continued from previous page)

```

        z = inf.models.Categorical(probs=p)
        x = inf.models.Normal(mu[z], sigma[z], observed=True, dim=d)

# compile and fit the model with training data
data = {x: x_train}
model.compile(infMethod="MCMC")
model.fit(data)

# print the posterior
print(model.posterior(mu))

##### Edward #####
↪##

# model definition

# prior distributions
p = ed.models.Dirichlet(concentration=tf.ones(K) / K)
mu = ed.models.Normal(0.0, 1.0, sample_shape=[K, d])
sigma = ed.models.InverseGamma(concentration=1.0, rate=1.0, sample_shape=[K, d])
# define the generative model
z = ed.models.Categorical(logits=tf.log(p) - tf.log(1.0 - p), sample_shape=N)
x = ed.models.Normal(loc=tf.gather(mu, z), scale=tf.gather(sigma, z))

# compile and fit the model with training data
qp = ed.models.Empirical(params=tf.get_variable("qp/params", [T, K],
                                                initializer=tf.constant_initializer(1.
↪0 / K)))
qmu = ed.models.Empirical(params=tf.get_variable("qmu/params", [T, K, d],
                                                initializer=tf.zeros_initializer()))
qsigma = ed.models.Empirical(params=tf.get_variable("qsigma/params", [T, K, d],
                                                    initializer=tf.ones_
↪initializer()))
qz = ed.models.Empirical(params=tf.get_variable("qz/params", [T, N],
                                                initializer=tf.zeros_initializer(),
                                                dtype=tf.int32))

gp = ed.models.Dirichlet(concentration=tf.ones(K))
gmu = ed.models.Normal(loc=tf.ones([K, d]), scale=tf.ones([K, d]))
gsigma = ed.models.InverseGamma(concentration=tf.ones([K, d]), rate=tf.ones([K, d]))
gz = ed.models.Categorical(logits=tf.zeros([N, K]))

inference = ed.MetropolisHastings(
    latent_vars={p: qp, mu: qmu, sigma: qsigma, z: qz},
    proposal_vars={p: gp, mu: gmu, sigma: gsigma, z: gz},
    data={x: x_train})

inference.run()

# print the posterior
print(qmu.params.eval())

```

9.3 Logistic Regression

```
# define the weights
w0 = ed.models.Normal(loc=tf.zeros(1), scale=tf.ones(1))
w = ed.models.Normal(loc=tf.zeros(d), scale=tf.ones(d))

# define the generative model
x = ed.models.Normal(loc=tf.zeros([N,d]), scale=tf.ones([N,d]))
y = ed.models.Bernoulli(logits=ed.dot(x, w) + w0)

# compile and fit the model with training data
qw = ed.models.Normal(loc=tf.Variable(tf.random_normal([d])),
                      scale=tf.nn.softplus(tf.Variable(tf.random_normal([d])))),
qw0 = ed.models.Normal(loc=tf.Variable(tf.random_normal([1])),
                      scale=tf.nn.softplus(tf.Variable(tf.random_normal([1]))))

inference = ed.KLqp({w: qw, w0: qw0}, data={x: x_train, y: y_train.reshape(N)})
inference.run()

# print the posterior distributions
print([qw.loc.eval(), qw0.loc.eval()])
```

9.4 Multinomial Logistic Regression

```
# define the weights
w0 = ed.models.Normal(loc=tf.zeros(K), scale=tf.ones(K))
w = ed.models.Normal(loc=tf.zeros([K,d]), scale=tf.ones([K,d]))

# define the generative model
x = ed.models.Normal(loc=tf.zeros([N,d]), scale=tf.ones([N,d]))
y = ed.models.Normal(loc=w0 + tf.matmul(x, w, transpose_b=True), scale=tf.ones([N,K]))

# compile and fit the model with training data
qw = ed.models.Normal(loc=tf.Variable(tf.random_normal([K,d])),
                      scale=tf.nn.softplus(tf.Variable(tf.random_normal([K,d])))),
qw0 = ed.models.Normal(loc=tf.Variable(tf.random_normal([K])),
                      scale=tf.nn.softplus(tf.Variable(tf.random_normal([K]))))

inference = ed.KLqp({w: qw, w0: qw0}, data={x: x_train, y: y_train})
inference.run()

# print the posterior distributions
print([qw.loc.eval(), qw0.loc.eval()])
```

9.5 Linear Factor Model (PCA)

```
# define the weights
w = ed.models.Normal(loc=tf.zeros([K,d]), scale=tf.ones([K,d]))

# define the generative model
z = ed.models.Normal(loc=tf.zeros([N,K]), scale=tf.ones([N,K]))
x = ed.models.Normal(loc=tf.matmul(z,w), scale=tf.ones([N,d]))

# compile and fit the model with training data
qw = ed.models.Normal(loc=tf.Variable(tf.random_normal([K,d])),
                      scale=tf.nn.softplus(tf.Variable(tf.random_normal([K,d]))))

inference = ed.KLqp({w: qw}, data={x: x_train})
inference.run()

# print the posterior distributions
print([qw.loc.eval()])
```

9.6 PCA with ARD Prior (PCA)

```
# define the weights
w = ed.models.Normal(loc=tf.zeros([K,d]), scale=tf.ones([K,d]))

sigma = ed.models.InverseGamma(1.,1.)

# define the generative model
z = ed.models.Normal(loc=tf.zeros([N,K]), scale=tf.ones([N,K]))
x = ed.models.Normal(loc=tf.matmul(z,w), scale=sigma)

# compile and fit the model with training data
qw = ed.models.Normal(loc=tf.Variable(tf.random_normal([K,d])),
                      scale=tf.nn.softplus(tf.Variable(tf.random_normal([K,d]))))

inference = ed.KLqp({w: qw}, data={x: x_train})
inference.run()

# print the posterior distributions
print([qw.loc.eval()])
```

10.1 Subpackages

10.1.1 inferpy.criticism package

Submodules

inferpy.criticism.evaluate module

Module with the functionality for evaluating the InferPy models

`inferpy.criticism.evaluate.ALLOWED_METRICS = ['binary_accuracy', 'categorical_accuracy', 'spearmanr', 'mse', 'rmse', 'mae', 'f1_score', 'precision_score', 'recall_score', 'accuracy_score', 'confusion_matrix', 'roc_auc_score', 'average_precision_score', 'log_loss', 'brier_score_function', 'coverage_error', 'coverage_log_loss', 'coverage_brier_score_function', 'coverage_accuracy_score', 'coverage_confusion_matrix', 'coverage_roc_auc_score', 'coverage_average_precision_score', 'coverage_log_loss', 'coverage_brier_score_function', 'coverage_accuracy_score', 'coverage_confusion_matrix', 'coverage_roc_auc_score', 'coverage_average_precision_score']`
List with all the allowed metrics for evaluation

`inferpy.criticism.evaluate.evaluate(metrics, data, n_samples=500, output_key=None, seed=None)`

Evaluate a fitted inferpy model using a set of metrics. This function encapsulates the equivalent Edward one.

Parameters **metrics** – list of str indicating the metrics or score functions to be used.

An example of use:

```
# evaluate the predicted data y=y_pred given that x=x_test
mse = inf.evaluate('mean_squared_error', data={x: x_test, y: y_pred}, output_
    ↪key=y)
```

Returns A list of evaluations or a single evaluation.

Return type list of float or float

Raises `NotImplementedError` – If an input metric does not match an implemented metric.

10.1.2 inferpy.inferences package

Submodules

inferpy.inferences.inference module

Module with the functionality related to inference methods.

```
inferpy.inferences.inference.INF_METHODS = ['KLpq', 'KLqp', 'Laplace', 'Reparameterization']
```

List with all the allowed implemented inference methods

```
inferpy.inferences.inference.INF_METHODS_ALIAS = {'MCMC': 'MetropolisHastings', 'Variational': 'VariationalAutoencoder'}
```

Aliases for some of the inference methods

inferpy.inferences.qmodel module

Module with the required functionality for implementing the Q-models and Q-distributions used by some inference algorithms.

```
class inferpy.inferences.qmodel.Qmodel(varlist)
```

Bases: object

Class implementing a Q model

A Q model approximates the posterior distribution of a probabilistic model P. In the ‘Q’ model we should include a q distribution for every non observed variable in the ‘P’ model. Otherwise, an error will be raised during model compilation.

An example of use:

```
import edward as ed
import inferpy as inf

#### learning a 2 parameters of 1-dim from 2-dim data

N = 50
sampling_mean = [30., 10.]
sess = ed.util.get_session()

with inf.ProbModel() as m:

    theta1 = inf.models.Normal(loc=0., scale=1., dim=1)
    theta2 = inf.models.Normal(loc=0., scale=1., dim=1)

    with inf.replicate(size=N):
        x = inf.models.Normal(loc=[theta1, theta2], scale=1., observed=True)

# define the Qmodel

# define with any type
q_theta1 = inf.Qmodel.Uniform(theta1)
q_theta2 = inf.Qmodel.new_qvar(theta2)
```

(continues on next page)

(continued from previous page)

```

qmodel = inf.Qmodel([q_theta1, q_theta2])

inf.Qmodel.Normal(theta1)

m.compile(Q=qmodel)

x_train = inf.models.Normal(loc=sampling_mean, scale=1.).sample(N)
data = {x.name : x_train}

m.fit(data)

m.posterior(theta1).base_object

m.posterior(theta2)

```

classmethod Bernoulli (*v*, *initializer='ones'*)

Creates a new q-variable of type Bernoulli

Parameters

- **v** – Inferpy p-variable
- **initializer** (*str*) – indicates how the new variable should be initialized. Possible values: 'ones', 'zeroes'.

classmethod Beta (*v*, *initializer='ones'*)

Creates a new q-variable of type Beta

Parameters

- **v** – Inferpy p-variable
- **initializer** (*str*) – indicates how the new variable should be initialized. Possible values: 'ones', 'zeroes'.

classmethod Categorical (*v*, *initializer='ones'*)

Creates a new q-variable of type Categorical

Parameters

- **v** – Inferpy p-variable
- **initializer** (*str*) – indicates how the new variable should be initialized. Possible values: 'ones', 'zeroes'.

classmethod Deterministic (*v*, *initializer='ones'*)

Creates a new q-variable of type Deterministic

Parameters

- **v** – Inferpy p-variable
- **initializer** (*str*) – indicates how the new variable should be initialized. Possible values: 'ones', 'zeroes'.

classmethod Dirichlet (*v*, *initializer='ones'*)

Creates a new q-variable of type Dirichlet

Parameters

- **v** – Inferpy p-variable
- **initializer** (*str*) – indicates how the new variable should be initialized. Possible values: 'ones', 'zeroes'.

static Empirical (*v*, *n_post_samples=500*, *initializer='ones'*)

classmethod Exponential (*v*, *initializer='ones'*)

Creates a new q-variable of type Exponential

Parameters

- **v** – Inferpy p-variable
- **initializer** (*str*) – indicates how the new variable should be initialized. Possible values: 'ones', 'zeroes'.

classmethod Gamma (*v*, *initializer='ones'*)

Creates a new q-variable of type Gamma

Parameters

- **v** – Inferpy p-variable
- **initializer** (*str*) – indicates how the new variable should be initialized. Possible values: 'ones', 'zeroes'.

classmethod InverseGamma (*v*, *initializer='ones'*)

Creates a new q-variable of type InverseGamma

Parameters

- **v** – Inferpy p-variable
- **initializer** (*str*) – indicates how the new variable should be initialized. Possible values: 'ones', 'zeroes'.

classmethod Laplace (*v*, *initializer='ones'*)

Creates a new q-variable of type Laplace

Parameters

- **v** – Inferpy p-variable
- **initializer** (*str*) – indicates how the new variable should be initialized. Possible values: 'ones', 'zeroes'.

classmethod Multinomial (*v*, *initializer='ones'*)

Creates a new q-variable of type Multinomial

Parameters

- **v** – Inferpy p-variable
- **initializer** (*str*) – indicates how the new variable should be initialized. Possible values: 'ones', 'zeroes'.

classmethod MultivariateNormalDiag (*v*, *initializer='ones'*)

Creates a new q-variable of type MultivariateNormalDiag

Parameters

- **v** – Inferpy p-variable
- **initializer** (*str*) – indicates how the new variable should be initialized. Possible values: ‘ones’, ‘zeroes’.

classmethod Normal (*v*, *initializer='ones'*)

Creates a new q-variable of type Normal

Parameters

- **v** – Inferpy p-variable
- **initializer** (*str*) – indicates how the new variable should be initialized. Possible values: ‘ones’, ‘zeroes’.

classmethod Poisson (*v*, *initializer='ones'*)

Creates a new q-variable of type Poisson

Parameters

- **v** – Inferpy p-variable
- **initializer** (*str*) – indicates how the new variable should be initialized. Possible values: ‘ones’, ‘zeroes’.

classmethod Uniform (*v*, *initializer='ones'*)

Creates a new q-variable of type Uniform

Parameters

- **v** – Inferpy p-variable
- **initializer** (*str*) – indicates how the new variable should be initialized. Possible values: ‘ones’, ‘zeroes’.

__init__ (*varlist*)

Initialize self. See help(type(self)) for accurate signature.

add_var (*v*)

Method for adding a new q variable

static build_from_pmodel (*p*, *empirical=False*)

Initializes a Q model from a P model.

Parameters

- **p** – P model of type inferpy.ProbModel.
- **empirical** – determines if q distributions will be empirical or of the same type than each p distribution.

static compatible_var (*v*)

dict

Dictionary where the keys and values are the p and q distributions respectively.

static new_qvar (*v*, *initializer='ones'*, *qvar_inf_module=None*, *qvar_inf_type=None*, *qvar_ed_type=None*, *check_observed=True*, *name='qvar'*)

Builds an Inferpy q-variable for a p-variable.

Parameters

- **v** – Inferpy variable to be approximated.
- **initializer** (*str*) – indicates how the new variable should be initialized. Possible values: “ones”, “zeroes”.

- **qvar_inf_module** (*str*) – module of the new Inferpy variable.
- **qvar_inf_type** (*str*) – name of the new Inferpy variable.
- **qvar_ed_type** (*str*) – full name of the encapsulated Edward variable type.
- **check_observed** (*bool*) – To check if p-variable is observed.

Returns Inferpy variable approximating in input variable.

```
static new_qvar_empirical (v, n_post_samples, initializer='ones', check_observed=True,  
                           name='qvar')
```

Builds an empirical Inferpy q-variable for a p-variable.

Parameters

- **v** – Inferpy variable to be approximated.
- **n_post_samples** – number of posterior samples.
- **initializer** (*str*) – indicates how the new variable should be initialized. Possible values: “ones”, “zeroes”.
- **check_observed** (*bool*) – To check if p-variable is observed.

Returns Inferpy variable approximating in input variable. The InferPy type will be Deterministic while the encapsulated Edward variable will be of type Empirical.

varlist

list of q variables of Inferpy type

10.1.3 inferpy.models package

Submodules

inferpy.models.deterministic module

The Deterministic distribution

```
class inferpy.models.deterministic.Deterministic (loc=None, dim=None, observed=False, name='Determ')
```

Bases: *inferpy.models.random_variable.RandomVariable*

Class implementing a Deterministic variable.

This allows to encapsulate any Tensor object of Edward variable. Moreover, variables of this type can be initially empty and later initialized. When operating with InferPy random variables, the result is always a deterministic variable.

An example of use:

```
import inferpy as inf
import edward as ed
import tensorflow as tf

# empty initialized variable
x = inf.models.Deterministic()
x.dist = ed.models.Normal(0.,1.)

# deterministic variable with returning a tensor
```

(continues on next page)

(continued from previous page)

```

x = inf.models.Deterministic()
x.base_object = tf.constant(1.)

# deterministic variable returning an InferPy variable

a = inf.models.Normal(0,1)
b = inf.models.Normal(2,2)

x = a + b

type(x) # <class 'inferpy.models.deterministic.Deterministic'>

```

__init__ (*loc=None, dim=None, observed=False, name='Determ'*)

Constructor for the Deterministic distribution

loc

Distribution parameter for the mean.

inferpy.models.factory module

This module implements all the methods for definition of each type of random variable. For further details about all the supported distributions, see [Guide to Building Probabilistic Models](#).

class inferpy.models.factory.**Bernoulli** (*args, **kwargs)
 Bases: *inferpy.models.random_variable.RandomVariable*

PARAMS = ['logits', 'probs']

__init__ (*args, **kwargs)

constructor for Bernoulli

logits

property for logits

probs

property for probs

class inferpy.models.factory.**Beta** (*args, **kwargs)
 Bases: *inferpy.models.random_variable.RandomVariable*

PARAMS = ['concentration1', 'concentration0']

__init__ (*args, **kwargs)

constructor for Beta

concentration0

property for concentration0

concentration1

property for concentration1

class inferpy.models.factory.**Categorical** (*args, **kwargs)
 Bases: *inferpy.models.random_variable.RandomVariable*

PARAMS = ['logits', 'probs']

```
__init__ (*args, **kwargs)
    constructor for Categorical

logits
    property for logits

probs
    property for probs

class inferpy.models.factory.Dirichlet (*args, **kwargs)
    Bases: inferpy.models.random_variable.RandomVariable

    PARAMS = ['concentration']

    __init__ (*args, **kwargs)
        constructor for Dirichlet

    concentration
        property for concentration

class inferpy.models.factory.Exponential (*args, **kwargs)
    Bases: inferpy.models.random_variable.RandomVariable

    PARAMS = ['rate']

    __init__ (*args, **kwargs)
        constructor for Exponential

    rate
        property for rate

class inferpy.models.factory.Gamma (*args, **kwargs)
    Bases: inferpy.models.random_variable.RandomVariable

    PARAMS = ['concentration', 'rate']

    __init__ (*args, **kwargs)
        constructor for Gamma

    concentration
        property for concentration

    rate
        property for rate

class inferpy.models.factory.InverseGamma (*args, **kwargs)
    Bases: inferpy.models.random_variable.RandomVariable

    PARAMS = ['concentration', 'rate']

    __init__ (*args, **kwargs)
        constructor for InverseGamma

    concentration
        property for concentration

    rate
        property for rate

class inferpy.models.factory.Laplace (*args, **kwargs)
    Bases: inferpy.models.random_variable.RandomVariable

    PARAMS = ['loc', 'scale']
```

```

    __init__(*args, **kwargs)
        constructor for Laplace

    loc
        property for loc

    scale
        property for scale

class inferpy.models.factory.Multinomial(*args, **kwargs)
    Bases: inferpy.models.random_variable.RandomVariable

    PARAMS = ['total_count', 'logits', 'probs']

    __init__(*args, **kwargs)
        constructor for Multinomial

    logits
        property for logits

    probs
        property for probs

    total_count
        property for total_count

class inferpy.models.factory.MultivariateNormalDiag(*args, **kwargs)
    Bases: inferpy.models.random_variable.RandomVariable

    PARAMS = ['loc', 'scale_diag']

    __init__(*args, **kwargs)
        constructor for MultivariateNormalDiag

    loc
        property for loc

    scale_diag
        property for scale_diag

class inferpy.models.factory.Normal(*args, **kwargs)
    Bases: inferpy.models.random_variable.RandomVariable

    PARAMS = ['loc', 'scale']

    __init__(*args, **kwargs)
        constructor for Normal

    loc
        property for loc

    scale
        property for scale

class inferpy.models.factory.Poisson(*args, **kwargs)
    Bases: inferpy.models.random_variable.RandomVariable

    PARAMS = []

    __init__(*args, **kwargs)
        constructor for Poisson

class inferpy.models.factory.Uniform(*args, **kwargs)
    Bases: inferpy.models.random_variable.RandomVariable

```

```
PARAMS = ['low', 'high']
```

```
__init__ (*args, **kwargs)
    constructor for Uniform
```

```
high
    property for high
```

```
low
    property for low
```

```
inferpy.models.factory.def_random_variable(var)
```

inferpy.models.prob_model module

Module with the probabilistic model functionality.

```
class inferpy.models.prob_model.ProbModel (varlist=None)
```

Bases: object

Class implementing a probabilistic model

A probabilistic model defines a joint distribution over observed and latent variables. This class encapsulates all the functionality for making inference (and learning) in these models.

An example of use:

```
import inferpy as inf
from inferpy.models import Normal

with inf.ProbModel() as m:

    x = Normal(loc=1., scale=1., name="x", observed=True)
    y = Normal(loc=x, scale=1., dim=3, name="y")

    # print the list of variables
    print(m.varlist)
    print(m.latent_vars)
    print(m.observed_vars)

    # get a sample

    m_sample = m.sample()

    # compute the log_prob for each element in the sample
    print(m.log_prob(m_sample))

    # compute the sum of the log_prob
    print(m.sum_log_prob(m_sample))

### alternative definition
```

(continues on next page)

(continued from previous page)

```
x2 = Normal(loc=1., scale=1., name="x2", observed=True)
y2 = Normal(loc=x, scale=1., dim=3, name="y2")

m2 = inf.ProbModel(varlist=[x2,y2])
```

This class can be used, for instance, for inferring the parameters of some observed data:

```
import edward as ed
import inferpy as inf

#### learning a 1-dim parameter from 1-dim data

N = 50
sampling_mean = [30.]
sess = ed.util.get_session()

with inf.ProbModel() as m:

    theta = inf.models.Normal(loc=0., scale=1.)

    with inf.replicate(size=N):
        x = inf.models.Normal(loc=theta, scale=1., observed=True)

m.compile()

x_train = inf.models.Normal(loc=sampling_mean, scale=1.).sample(N)
data = {x.name : x_train}

m.fit(data)

m.posterior(theta).loc[0]  #29.017122

#### learning a 2 parameters of 1-dim from 2-dim data

N = 50
sampling_mean = [30., 10.]
sess = ed.util.get_session()

with inf.ProbModel() as m:

    theta1 = inf.models.Normal(loc=0., scale=1., dim=1)
    theta2 = inf.models.Normal(loc=0., scale=1., dim=1)

    with inf.replicate(size=N):
        x = inf.models.Normal(loc=[theta1, theta2], scale=1., observed=True)
```

(continues on next page)

(continued from previous page)

```

m.compile()

x_train = inf.models.Normal(loc=sampling_mean, scale=1.).sample(N)
data = {x.name : x_train}

m.fit(data)

m.posterior(theta1).loc
m.posterior(theta2).loc

```

__init__ (*varlist=None*)

Initializes a probabilistic model

Parameters *varlist* – optional list with the variables in the model

add_var (*v*)

Method for adding a new random variable. After use, the model should be re-compiled

static compatible_var (*v*)

compile (*infMethod='KLqp', Q=None, proposal_vars=None*)

This method initializes the structures for making inference in the model.

copy (*swap_dict=None*)

fit (*data, reset_tf_vars=True*)

Assings data to the observed variables

static get_active_model ()

Return the active model defined with the construct 'with'

get_config ()

get_copy_from (*original_var*)

get_parents (*v*)

get_var (*name*)

Get a variable in the model with a given name

get vardict ()

get vardict_rev ()

static is_active ()

Check if a replicate construct has been initialized

Returns True if the method is inside a construct ProbModel (of size different to 1). Otherwise

False is return

is_compiled ()

Determines if the model has been compiled

latent_vars

list of latent (i.e., non-observed) variables in the model

log_prob (*sample_dict*)

Computes the log probabilities of a (set of) sample(s)

no_parents ()

observed_vars
list of observed variables in the model

posterior (*latent_var*)
Return the posterior distribution of some latent variables

Parameters *latent_var* – a single or a set of latent variables in the model

Returns Random variable(s) of the same type than the prior distributions

predict (*target, data, reset_tf_vars=False*)

predict_old (*target_var, observations*)

reset_compilation ()
Clear the structures created during the compilation of the model

sample (*size=1*)
Generates a sample for each variable in the model

sum_log_prob (*sample_dict*)
Computes the sum of the log probabilities of a (set of) sample(s)

summary ()

to_json ()

varlist
list of variables (observed and latent)

inferpy.models.random_variable module

Module implementing the shared functionality across all the variable types

class inferpy.models.random_variable.**RandomVariable** (*base_object=None, observed=False*) *observed=False*

Bases: object

Base class for random variables.

__init__ (*base_object=None, observed=False*)
Constructor for the RandomVariable class

Parameters

- **base_object** – encapsulated Edward object (optional).
- **observed** (*bool*) – specifies if the random variable is observed (True) or observed (False).

base_object
Underlying Tensorflow object

batches
Number of batches of the variable

bind

copy (*swap_dict=None, observed=False*)
Build a new random variable with the same values. The underlying tensors or edward objects are copied as well.

Parameters

- **swap_dict** – random variables, variables, tensors, or operations to swap with.
- **observed** – determines if the new variable is observed or not.

dim
Dimensionality of variable

dist
Underlying Edward object

equal (*other*)
documentation for equal

event_shape

static get_key_from_var (*var*)

get_local_hidden ()
Returns a list with all the local hidden variables w.r.t. this one. Local hidden variables are those latent variables which are in the same replicate construct.

get_replicate_list ()
Returns a list with all the replicate constructs that this variable belongs to.

static get_var_with_key (*key*)

is_generic_variable ()
Determines if this is a generic variable, i.e., an Edward variable is not encapsulated.

log_prob (*v*)
Method for computing the log probability of a sample *v* (or a set of samples)

mean (*name='mean'*)
Method for obtaining the mean of this random variable

name
name of the variable

observed
boolean property that determines if a variable is observed or not

prob (*v*)
Method for computing the probability of a sample *v* (or a set of samples)

prod_prob (*v*)
Method for computing the joint probability of a sample *v* (or a set of samples)

sample (*size=1*)
Method for obtaining a samples

Parameters **size** – scalar or matrix of integers indicating the shape of the matrix of samples.

Returns Matrix of samples. Each element in the output matrix has the same shape than the variable.

shape
shape of the variable, i.e. (batches, dim)

stddev (*name='stddev'*)
Method for obtaining the standard deviation of this random variable

sum_log_prob (*v*)
Method for computing the sum of the log probability of a sample *v* (or a set of samples)

variance (*name='variance'*)

Method for obtaining the variance of this random variable

inferpy.models.replicate module

Module with the replication functionality.

class inferpy.models.replicate.**replicate** (*size*)

Bases: object

Class implementing the Plateau notation

The plateau notation is used to replicate the random variables contained within this construct. Every replicated variable is conditionally independent given the previous random variables (if any) defined outside the with statement. The with `inf.replicate(size = N)` sintaxis is used to replicate N times the contained definitions. For example:

```
import inferpy as inf

with inf.replicate(size=50):
    # Define some random variables here
    print("Variable replicated " + str(inf.replicate.get_total_size()) + " times")

with inf.replicate(size=10):
    # Define some random variables here
    print("Variable replicated " + str(inf.replicate.get_total_size()) + " times")

    with inf.replicate(size=2):
        # Define some random variables here
        print("Variable replicated " + str(inf.replicate.get_total_size()) + "
→times")
        print(inf.replicate.in_replicate())

# Define some random variables here
print("Variable replicated " + str(inf.replicate.get_total_size()) + " times")
```

The number of times that indicated with input argument *size*. Note that nested replicate constructs can be defined as well. At any moment, the product of all the nested replicate constructs can be obtained by invoking the static method `get_total_size()`.

Note: Defining a variable inside the construct replicate with size equal to 1, that is, `inf.replicate(size=1)` is equivalent to defining outside any replicate construct.

__init__ (*size*)

Initializes the replicate construct

Parameters *size* (*int*) – number of times that the variables contained are replicated.

static `get_active_replicate()`

Return the active replicate defined with the construct ‘with’

static `get_all_replicate()`

static `get_total_size()`

Static method that returns the product of the sizes of all the nested replicate constructs

Returns Integer with the product of sizes

static in_replicate()

Check if a replicate construct has been initialized

Returns True if the method is inside a construct replicate (of size different to 1). Otherwise False is return

static print_total_size()

Static that prints the total size

10.1.4 inferpy.util package

Submodules

inferpy.util.error module

Module implementing custom exceptions and errors

exception inferpy.util.error.ScopeException

Bases: Exception

This exception is raised when an InferPy object is declared in a non-valid scope

inferpy.util.format module

Module implementing text formatting operations

inferpy.util.format.np_str(s)

Shorten string representation of a numpy object

Parameters *s* – numpy object.

inferpy.util.ops module

Module implementing some useful operations over tensors and random variables

inferpy.util.ops.case(d, default=None, exclusive=True, strict=False, name='case')

Control flow operation depending of the outcome of a tensor. Any expression in tensorflow giving as a result a boolean is allowed as condition.

Internally, the operation tensorflow.case is invoked. Unlike the tensorflow operation, this one accepts InferPy variables as input parameters.

Parameters

- **d** – dictionary where the keys are the conditions (i.e. boolean tensor).
- **exclusive** – True iff at most one case is allowed to evaluate to True.
- **name** – name of the resulting tensor.

Returns Tensor implementing the case operation. This is the output of the operation tensorflow.case internally invoked.

inferpy.util.ops.case_states(var, d, default=None, exclusive=True, strict=False, name='case')

Control flow operation depending of the outcome of a discrete variable.

Internally, the operation tensorflow.case is invoked. Unlike the tensorflow operation, this one accepts InferPy variables as input parameters.

Parameters

- **var** – Control InferPy discrete random variable.
- **d** – dictionary where the keys are each of the possible values of control variable
- **the values are returning tensors for each case.** (*and*) –
- **exclusive** – True iff at most one case is allowed to evaluate to True.
- **name** – name of the resulting tensor.

Returns Tensor implementing the case operation. This is the output of the operation `tensorflow.case` internally invoked.

`inferpy.util.ops.dot(x, y)`

Compute dot product between an InferPy or Tensor object. The number of batches *N* equal to 1 for one of them, and higher for the other one.

If necessarily, the order of the operands may be changed.

Args: *x*: first operand. This could be an InferPy variable, a Tensor, a numpy object or a numeric Python list. *y*: second operand. This could be an InferPy variable, a Tensor, a numpy object or a numeric Python list.

Retruns: An InferPy variable of type Deterministic encapsulating the resulting tensor of the multiplications.

`inferpy.util.ops.fix_shape(s)`

Transforms a shape list into a standard InferPy shape format.

`inferpy.util.ops.gather(params, indices, validate_indices=None, name=None, axis=0)`

Operation for selecting some of the items in a tensor.

Internally, the operation `tensorflow.gather` is invoked. Unlike the `tensorflow` operation, this one accepts InferPy variables as input parameters.

Parameters

- **params** – A Tensor. The tensor from which to gather values. Must be at least rank *axis* + 1.
- **indices** – A Tensor. Must be one of the following types: `int32`, `int64`. Index tensor. Must be in range
- **params.shape[axis]** (*[0,)* –
- **axis** – A Tensor. Must be one of the following types: `int32`, `int64`. The axis in *params* to gather indices
- **Defaults to the first dimension. Supports negative indexes.** (*from.*) –
- **name** – A name for the operation (optional).

Returns A Tensor. Has the same type as *params*.. This is the output of the operation `tensorflow.gather` internally invoked.

`inferpy.util.ops.matmul(a, b, transpose_a=False, transpose_b=False, adjoint_a=False, adjoint_b=False, a_is_sparse=False, b_is_sparse=False, name=None)`

Matrix multiplication.

Input objects may be tensors but also InferPy variables.

Parameters

- **a** – Tensor of type `float16`, `float32`, `float64`, `int32`, `complex64`, `complex128` and rank > 1.

- **b** – Tensor with same type and rank as a.
- **transpose_a** – If True, a is transposed before multiplication.
- **transpose_b** – If True, b is transposed before multiplication.
- **adjoint_a** – If True, a is conjugated and transposed before multiplication.
- **adjoint_b** – If True, b is conjugated and transposed before multiplication.
- **a_is_sparse** – If True, a is treated as a sparse matrix.
- **b_is_sparse** – If True, b is treated as a sparse matrix.
- **name** – Name for the operation (optional).

Retruns: An InferPy variable of type Deterministic encapsulating the resulting tensor of the multiplications.

`inferpy.util.ops.param_to_tf(x)`

Transforms either a scalar or a random variable into a Tensor

`inferpy.util.ops.shape_to_list(a)`

Transforms the shape of an object into a list

Parameters **a** – object whose shape will be transformed. This could be an InferPy variable, a Tensor, a numpy object or a numeric Python list.

inferpy.util.runtime module

Module with useful definitions to be used in runtime

`inferpy.util.runtime.get_session()`

Get the default tensorflow session

inferpy.util.wrappers module

Module with useful wrappers used for the development of InferPy.

`inferpy.util.wrappers.input_model_data(f)`

wrapper that transforms, if required, a dataset object, making it suitable for InferPy inference process.

`inferpy.util.wrappers.multishape(f)`

This wrapper allows to apply a function with simple parameters, over multidimensional ones.

`inferpy.util.wrappers.singleton(class_)`

wrapper that allows to define a singleton class

`inferpy.util.wrappers.static_multishape(f)`

This wrapper allows to apply a function with simple parameters, over multidimensional ones.

`inferpy.util.wrappers.tf_run_wrapper(f)`

When setted to a function f, this wrappers replaces the output tensor of f by its evaluation in the default tensorflow session. In doing so, the API user will only work with standard Python types.

10.2 Submodules

10.3 inferpy.version module

Version of inferpy

This module contains a constant string with the version of inferpy, i.e.:

```
import inferpy as inf
print(inf.VERSION)
```


CHAPTER 11

Contact and Support

If you have any question about the toolbox or if you want to collaborate in the project, please do not hesitate to contact us. You can do it through the following email address: inferpy.api@gmail.com

For more technical questions, please use [Github issues](#).

c

`inferpy.criticism.evaluate`, 41

i

`inferpy.inferences.inference`, 42

`inferpy.inferences.qmodel`, 42

m

`inferpy.models.deterministic`, 46

`inferpy.models.factory`, 47

`inferpy.models.prob_model`, 50

`inferpy.models.random_variable`, 53

`inferpy.models.replicate`, 55

u

`inferpy.util.error`, 56

`inferpy.util.format`, 56

`inferpy.util.ops`, 56

`inferpy.util.runtime`, 58

`inferpy.util.wrappers`, 58

v

`inferpy.version`, 59

Symbols

- `__init__()` (inferpy.inferencess.qmodel.Qmodel method), 45
 - `__init__()` (inferpy.models.deterministic.Deterministic method), 47
 - `__init__()` (inferpy.models.factory.Bernoulli method), 47
 - `__init__()` (inferpy.models.factory.Beta method), 47
 - `__init__()` (inferpy.models.factory.Categorical method), 47
 - `__init__()` (inferpy.models.factory.Dirichlet method), 48
 - `__init__()` (inferpy.models.factory.Exponential method), 48
 - `__init__()` (inferpy.models.factory.Gamma method), 48
 - `__init__()` (inferpy.models.factory.InverseGamma method), 48
 - `__init__()` (inferpy.models.factory.Laplace method), 48
 - `__init__()` (inferpy.models.factory.Multinomial method), 49
 - `__init__()` (inferpy.models.factory.MultivariateNormalDiag method), 49
 - `__init__()` (inferpy.models.factory.Normal method), 49
 - `__init__()` (inferpy.models.factory.Poisson method), 49
 - `__init__()` (inferpy.models.factory.Uniform method), 50
 - `__init__()` (inferpy.models.prob_model.ProbModel method), 52
 - `__init__()` (inferpy.models.random_variable.RandomVariable method), 53
 - `__init__()` (inferpy.models.replicate.replicate method), 55
- ## A
- `add_var()` (inferpy.inferencess.qmodel.Qmodel method), 45
 - `add_var()` (inferpy.models.prob_model.ProbModel method), 52
 - `ALLOWED_METRICS` (in module inferpy.criticism.evaluate), 41
- ## B
- `base_object` (inferpy.models.random_variable.RandomVariable attribute), 53
 - `batches` (inferpy.models.random_variable.RandomVariable attribute), 53
 - `Bernoulli` (class in inferpy.models.factory), 47
 - `Bernoulli()` (inferpy.inferencess.qmodel.Qmodel class method), 43
 - `Beta` (class in inferpy.models.factory), 47
 - `Beta()` (inferpy.inferencess.qmodel.Qmodel class method), 43
 - `bind` (inferpy.models.random_variable.RandomVariable attribute), 53
 - `build_from_pmodel()` (inferpy.inferencess.qmodel.Qmodel static method), 45
- ## C
- `case()` (in module inferpy.util.ops), 56
 - `case_states()` (in module inferpy.util.ops), 56
 - `Categorical` (class in inferpy.models.factory), 47
 - `Categorical()` (inferpy.inferencess.qmodel.Qmodel class method), 43
 - `compatible_var()` (inferpy.inferencess.qmodel.Qmodel static method), 45
 - `compatible_var()` (inferpy.models.prob_model.ProbModel static method), 52
 - `compile()` (inferpy.models.prob_model.ProbModel method), 52
 - `concentration` (inferpy.models.factory.Dirichlet attribute), 48
 - `concentration` (inferpy.models.factory.Gamma attribute), 48
 - `concentration` (inferpy.models.factory.InverseGamma attribute), 48
 - `concentration0` (inferpy.models.factory.Beta attribute), 47
 - `concentration1` (inferpy.models.factory.Beta attribute), 47
 - `copy()` (inferpy.models.prob_model.ProbModel method), 52
 - `copy()` (inferpy.models.random_variable.RandomVariable method), 53

D

`def_random_variable()` (in module `inferpy.models.factory`), 50
`Deterministic` (class in `inferpy.models.deterministic`), 46
`Deterministic()` (`inferpy.inferences.qmodel.Qmodel` class method), 43
`dict` (`inferpy.inferences.qmodel.Qmodel` attribute), 45
`dim` (`inferpy.models.random_variable.RandomVariable` attribute), 54
`Dirichlet` (class in `inferpy.models.factory`), 48
`Dirichlet()` (`inferpy.inferences.qmodel.Qmodel` class method), 43
`dist` (`inferpy.models.random_variable.RandomVariable` attribute), 54
`dot()` (in module `inferpy.util.ops`), 57

E

`Empirical()` (`inferpy.inferences.qmodel.Qmodel` static method), 44
`equal()` (`inferpy.models.random_variable.RandomVariable` method), 54
`evaluate()` (in module `inferpy.criticism.evaluate`), 41
`event_shape` (`inferpy.models.random_variable.RandomVariable` attribute), 54
`Exponential` (class in `inferpy.models.factory`), 48
`Exponential()` (`inferpy.inferences.qmodel.Qmodel` class method), 44

F

`fit()` (`inferpy.models.prob_model.ProbModel` method), 52
`fix_shape()` (in module `inferpy.util.ops`), 57

G

`Gamma` (class in `inferpy.models.factory`), 48
`Gamma()` (`inferpy.inferences.qmodel.Qmodel` class method), 44
`gather()` (in module `inferpy.util.ops`), 57
`get_active_model()` (`inferpy.models.prob_model.ProbModel` static method), 52
`get_active_replicate()` (`inferpy.models.replicate.replicate` static method), 55
`get_all_replicate()` (`inferpy.models.replicate.replicate` static method), 55
`get_config()` (`inferpy.models.prob_model.ProbModel` method), 52
`get_copy_from()` (`inferpy.models.prob_model.ProbModel` method), 52
`get_key_from_var()` (`inferpy.models.random_variable.RandomVariable` static method), 54
`get_local_hidden()` (`inferpy.models.random_variable.RandomVariable` method), 54

`get_parents()` (`inferpy.models.prob_model.ProbModel` method), 52
`get_replicate_list()` (`inferpy.models.random_variable.RandomVariable` method), 54
`get_session()` (in module `inferpy.util.runtime`), 58
`get_total_size()` (`inferpy.models.replicate.replicate` static method), 55
`get_var()` (`inferpy.models.prob_model.ProbModel` method), 52
`get_var_with_key()` (`inferpy.models.random_variable.RandomVariable` static method), 54
`get_vardict()` (`inferpy.models.prob_model.ProbModel` method), 52
`get_vardict_rev()` (`inferpy.models.prob_model.ProbModel` method), 52

H

`high` (`inferpy.models.factory.Uniform` attribute), 50

I

`in_replicate()` (`inferpy.models.replicate.replicate` static method), 56
`INF_METHODS` (in module `inferpy.inferences.inference`), 42
`INF_METHODS_ALIAS` (in module `inferpy.inferences.inference`), 42
`inferpy.criticism.evaluate` (module), 41
`inferpy.inferences.inference` (module), 42
`inferpy.inferences.qmodel` (module), 42
`inferpy.models.deterministic` (module), 46
`inferpy.models.factory` (module), 47
`inferpy.models.prob_model` (module), 50
`inferpy.models.random_variable` (module), 53
`inferpy.models.replicate` (module), 55
`inferpy.util.error` (module), 56
`inferpy.util.format` (module), 56
`inferpy.util.ops` (module), 56
`inferpy.util.runtime` (module), 58
`inferpy.util.wrappers` (module), 58
`inferpy.version` (module), 59
`input_model_data()` (in module `inferpy.util.wrappers`), 58
`InverseGamma` (class in `inferpy.models.factory`), 48
`InverseGamma()` (`inferpy.inferences.qmodel.Qmodel` class method), 44
`is_active()` (`inferpy.models.prob_model.ProbModel` static method), 52
`is_compiled()` (`inferpy.models.prob_model.ProbModel` method), 52
`is_generic_variable()` (`inferpy.models.random_variable.RandomVariable` method), 54

L

Laplace (class in inferpy.models.factory), 48
 Laplace() (inferpy.inferences.qmodel.Qmodel class method), 44
 latent_vars (inferpy.models.prob_model.ProbModel attribute), 52
 loc (inferpy.models.deterministic.Deterministic attribute), 47
 loc (inferpy.models.factory.Laplace attribute), 49
 loc (inferpy.models.factory.MultivariateNormalDiag attribute), 49
 loc (inferpy.models.factory.Normal attribute), 49
 log_prob() (inferpy.models.prob_model.ProbModel method), 52
 log_prob() (inferpy.models.random_variable.RandomVariable method), 54
 logits (inferpy.models.factory.Bernoulli attribute), 47
 logits (inferpy.models.factory.Categorical attribute), 48
 logits (inferpy.models.factory.Multinomial attribute), 49
 low (inferpy.models.factory.Uniform attribute), 50

M

matmul() (in module inferpy.util.ops), 57
 mean() (inferpy.models.random_variable.RandomVariable method), 54
 Multinomial (class in inferpy.models.factory), 49
 Multinomial() (inferpy.inferences.qmodel.Qmodel class method), 44
 multishape() (in module inferpy.util.wrappers), 58
 MultivariateNormalDiag (class in inferpy.models.factory), 49
 MultivariateNormalDiag() (inferpy.inferences.qmodel.Qmodel class method), 44

N

name (inferpy.models.random_variable.RandomVariable attribute), 54
 new_qvar() (inferpy.inferences.qmodel.Qmodel static method), 45
 new_qvar_empirical() (inferpy.inferences.qmodel.Qmodel static method), 46
 no_parents() (inferpy.models.prob_model.ProbModel method), 52
 Normal (class in inferpy.models.factory), 49
 Normal() (inferpy.inferences.qmodel.Qmodel class method), 45
 np_str() (in module inferpy.util.format), 56

O

observed (inferpy.models.random_variable.RandomVariable attribute), 54

observed_vars (inferpy.models.prob_model.ProbModel attribute), 53

P

param_to_tf() (in module inferpy.util.ops), 58
 PARAMS (inferpy.models.factory.Bernoulli attribute), 47
 PARAMS (inferpy.models.factory.Beta attribute), 47
 PARAMS (inferpy.models.factory.Categorical attribute), 47
 PARAMS (inferpy.models.factory.Dirichlet attribute), 48
 PARAMS (inferpy.models.factory.Exponential attribute), 48
 PARAMS (inferpy.models.factory.Gamma attribute), 48
 PARAMS (inferpy.models.factory.InverseGamma attribute), 48
 PARAMS (inferpy.models.factory.Laplace attribute), 48
 PARAMS (inferpy.models.factory.Multinomial attribute), 49
 PARAMS (inferpy.models.factory.MultivariateNormalDiag attribute), 49
 PARAMS (inferpy.models.factory.Normal attribute), 49
 PARAMS (inferpy.models.factory.Poisson attribute), 49
 PARAMS (inferpy.models.factory.Uniform attribute), 49
 Poisson (class in inferpy.models.factory), 49
 Poisson() (inferpy.inferences.qmodel.Qmodel class method), 45
 posterior() (inferpy.models.prob_model.ProbModel method), 53
 predict() (inferpy.models.prob_model.ProbModel method), 53
 predict_old() (inferpy.models.prob_model.ProbModel method), 53
 print_total_size() (inferpy.models.replicate.replicate static method), 56
 prob() (inferpy.models.random_variable.RandomVariable method), 54
 ProbModel (class in inferpy.models.prob_model), 50
 probs (inferpy.models.factory.Bernoulli attribute), 47
 probs (inferpy.models.factory.Categorical attribute), 48
 probs (inferpy.models.factory.Multinomial attribute), 49
 prod_prob() (inferpy.models.random_variable.RandomVariable method), 54

Q

Qmodel (class in inferpy.inferences.qmodel), 42

R

RandomVariable (class in inferpy.models.random_variable), 53
 rate (inferpy.models.factory.Exponential attribute), 48
 rate (inferpy.models.factory.Gamma attribute), 48
 rate (inferpy.models.factory.InverseGamma attribute), 48
 replicate (class in inferpy.models.replicate), 55

reset_compilation() (inferpy.models.prob_model.ProbModel method), 53

S

sample() (inferpy.models.prob_model.ProbModel method), 53
 sample() (inferpy.models.random_variable.RandomVariable method), 54
 scale (inferpy.models.factory.Laplace attribute), 49
 scale (inferpy.models.factory.Normal attribute), 49
 scale_diag (inferpy.models.factory.MultivariateNormalDiag attribute), 49
 ScopeException, 56
 shape (inferpy.models.random_variable.RandomVariable attribute), 54
 shape_to_list() (in module inferpy.util.ops), 58
 singleton() (in module inferpy.util.wrappers), 58
 static_multishape() (in module inferpy.util.wrappers), 58
 stddev() (inferpy.models.random_variable.RandomVariable method), 54
 sum_log_prob() (inferpy.models.prob_model.ProbModel method), 53
 sum_log_prob() (inferpy.models.random_variable.RandomVariable method), 54
 summary() (inferpy.models.prob_model.ProbModel method), 53

T

tf_run_wrapper() (in module inferpy.util.wrappers), 58
 to_json() (inferpy.models.prob_model.ProbModel method), 53
 total_count (inferpy.models.factory.Multinomial attribute), 49

U

Uniform (class in inferpy.models.factory), 49
 Uniform() (inferpy.inferences.qmodel.Qmodel class method), 45

V

variance() (inferpy.models.random_variable.RandomVariable method), 54
 varlist (inferpy.inferences.qmodel.Qmodel attribute), 46
 varlist (inferpy.models.prob_model.ProbModel attribute), 53